

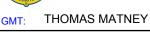
MONTHLY MEMBERSHIP PROGRESS REPORT

Multiple District 43

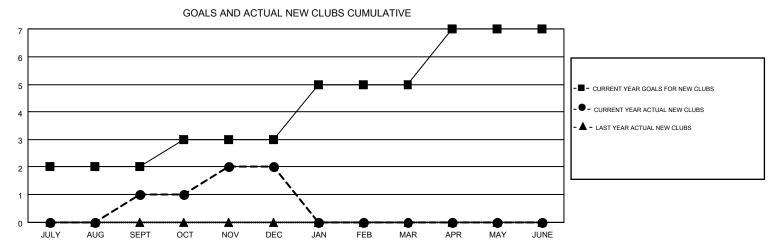
Results as of: 12/31/2016

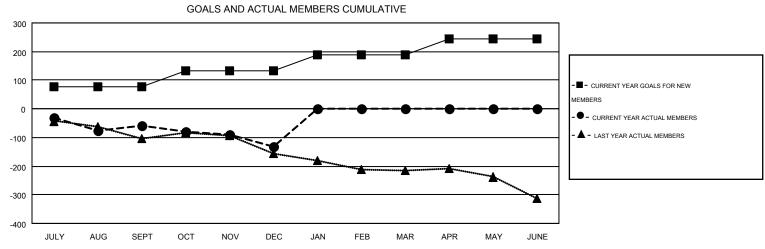
LOCATION: KENTUCKY

GMT CA 1



		Clubs			Members					
	RESUL	TS FOR 2016-2017			RESULTS FOR 2016-2017					
QUARTER	NEW CLUB GOAL	NEW CLUBS	DROPPED CLUBS	NET GAIN/LOSS	QUARTER	NEW MEMBER GOAL	CHARTER AND NEW MEMBERS ADDED	DROPPED MEMBERS	NET GAIN/LOSS	
JULY/AUG/SEPT	2	1	2	-1	JULY/AUG/SEPT	76	153	212	-59	
OCT/NOV/DEC	1	1	1	0	OCT/NOV/DEC	57	89	161	-72	
JAN/FEB/MAR	2	0	0	0	JAN/FEB/MAR	56	0	0	0	
APR/MAY/JUNE	2	0	0	0	APR/MAY/JUNE	54	0	0	0	





DROPPED CLUBS: 3 DROPPED MEMBERS		78 CLUBS OF 180 ADDED 1 OR MORE NEW MEMBERS	GENDER DISTRIBUTION MALE 3,215 (68.39%) FEMALE 1,486 (31.61%)		
DECEASED CLUB CANCELLED OTHER TOTAL	34 14 325 373	CLICK HERE FOR HEALTH ASSESSMENT DATA	FAMILY UNIT MEMBERS HEAD OF HOUSEHOLD NON-HEAD OF HOUSEHOL	D	983 479 504